

SLN-94

- up-down and down-up pulse counter with batching function
- settable activation threshold
- 1 pulse counting input / 3 control inputs
- 4 counter reset sources
- 2 REL / OC outputs

- double LED display
- RS-485 / Modbus RTU
- free configuration software S-Config

The SLN-94 counter is equipped with single counting, hold, stop, clear/start inputs. Is designed for up-down counting of pulses in 3 decades and has single program register using for programming the batcher function. SLN-94 has two build-in relay outputs (N.O.) with selectable thresholds and modes of operation. It can be used for controlling of external devices. The counter is prepared for cooperation with NPN as well as PNP type sensors, Due to internal digital denouncing filter simple contactors can be used as sensors. Additionally build-in sensor supply output (24V DC) can be used to supply contactors and some types of electronic sensors. The counter can be configured with the local keyboard or free S-Configsoftware via the RS-485 communication port.

TECHNICAL DATA

Power supply Power consumption	19V ÷ 50V DC; 16V ÷ 35V AC or 85 ÷ 260V AC/DC or 12V AC/DC, all separated for 12V AC/DC, 85 ÷ 260V AC/DC and 16V ÷ 35V AC power supply: max. 4.5 VA; for 19V ÷ 50V DC power supply: max. 4.5 W
Display	r <u>esult (PV)</u> : LED, red, 3digits, 13mm high <u>settings (SV)</u> : LED, green, 3digits, 13mm high
Displayed values range	from 000 to 999 (result and settings)
Inputs	pulse, galvanically isolated: - counting: down-up and up-down - countlock - program stop - program RESET/START - common
Input levels	<u>lowlevel</u> : OV ÷ 1 V; <u>high level</u> : 10V ÷ 30V (12 mA @ 24V)
Input frequency	<u>electronic sensor</u> : 10kHz <u>contact sensor</u> : max. 90Hz (adjustable filter)
Binary outputs	2 x REL I _{max} =1A, U _{max} =30VDC/250VAC (cose=1) or OC I _{max} =30mA, U _{max} =30VDC, P _{max} =100mW
Power supply output	24V DC +5%, -10% / max. 100 mA, stabilized
Communication interface	RS-485, 8N1 and 8N2, 1200 bit/s ÷ 115200 bit/s, Modbus RTU (not galvanically isolated)
Data memory	non-volatile memory, EEPROM type
Operating temperature	0°C ÷ +50°C (standard), -20°C ÷ +50°C (option)
Storage temperature	-10°C ÷ +70°C (standard), -20°C ÷ +70°C (depending on option)
Protection dass	IP 65 (front), optional integrated frame for panel cut-out sealing: IP 20 (case and connection dips)
Case	panel mounting: material: NORYL - GFN2S E1
Dimensions	<u>case (WxHxD)</u> : 96 x 48 x 100 mm <u>panel cut-out dimensions</u> : 90.5 x 43 mm <u>installation depth</u> : min. 102 mm <u>board thickness</u> : standard 7 mm or other depending on used board thickness brackets (see Accessories)
Weight	220 g max.



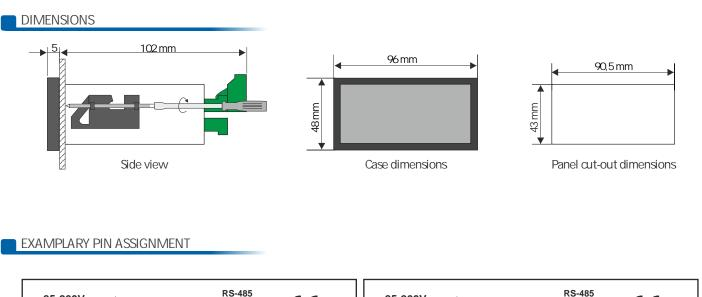
Electronic counters

🖵 simex

CE

com - common input

D - program RESET/START



85-260V

4,5W

L

1 2

10 11

OC1

+ +

AC/DC √

Ν

12 13 14 15

OC2

n.c. n.c.

CE

com - common input

D - program RESET/START

version with 2 x REL

+24V

+ Uo -

5

16 31 17 18 2 33 19 20

/100mA GND

6 7

. 32

DATA -

8

34 35

B - count lock input

A - counting input

DATA +

9

C - program stop input

version with 2 x OC

+24V

+ Uo -

5

16 17 31 32

/100mA GND

Î

6 7 8

. 32

18 2 33 19 20

A - counting input

DATA -

34 35

B - count lock input

DATA +

9

C - program stop input

ORDERING

85-260V

4,5W

L

1

R1

AC/DC √

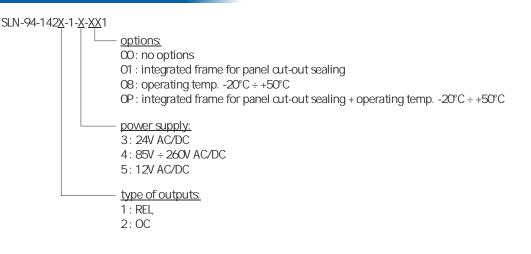
Ν

2

10 11 12 13 14 15

R2

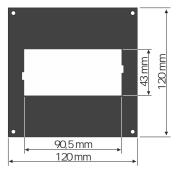
n.c. n.c.



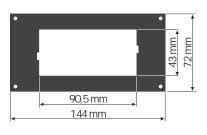


MOUNTING PLATES





SMP-99/94 to mount 96 x 48 mm size unit in place of 96 x 96 mm cut-out



SMP-147/94 to mount 96 x 48 mm size unit in place of 144 x 72 mm cut-out

BOARD THICKNESS BRACKETS / ADAPTORS



SPH-07 1 ÷ 7 mm board thickness brackets (2 pcs) standard included with device



SPH-45 1 ÷ 45 mm board thickness brackets (2 pcs)



SPH-05 1 ÷ 5 mm board thickness brackets (2 pcs)



SRH-94 brackets for mounting devices on DIN 35/7.5 or 15 rail (2 pcs)

SOFTWARE



Create Section 2011
Create Section 2010
C

S-Config 2 is used for the simultaneous detection of devices in multiple Modbus RTU networks and allows user to change the configuration of most of them. For each detected device a list of its registers, which the user can modify, is displayed and also additional informations about device parameters (type, addressin the network, etc.). S-Config software can be downloaded from SIMEX website at www.simex.pl

SimCorder Soft is a visualisation application created to facilitate work with advanced networks of the SIMEX devices, for acquisition, visualisation, reporting, archiving, exporting and printing of measurement data from all network devices. You can download measurements from the devices automatically or on demand. There is a possibility of immediate notification about emergency states via SMS or e-mail, which will often allow to quickly resolve an arising problem while avoiding long and expensive stoppages. You can view the measurement data, emergency states and configuration via the internet at every time.

CONVERTERS



The SRS-U4 converter is designed to connect a USB host to slave devices equipped with RS-485 interface. The PC with special software can be used as a host. The SRS-U4 unit guarantees full galvanic isolation between USB and RS-485 circuits. The converter can work with any devices equipped with RS-485 interface and contains integrated circuit which supports USB 1.1 and USB 2.0 standards. The main purpose is connection of PC host computer with industrial data acquisition and visualisation systems based on RS-485 interface.

The SRS-U4 can be also manufactured with DIN mounting adaptor.

