





	SWE-N55L
	low cost digital indicator in a small wall case
	loop-powered
	measurement input 4-20 mA
J	optional alarm output available
J	detection and visualization of the peak values
	all parameters are freely programmable with remote controller

SWE-N55L is a simple and low cost digital indicator with a single 4-20 mA current input, which powers this device at the same time. Measurement input is equipped with safety circuits, saving internal electronics against overload. Device has possibilities of recalculating measured current according to few predefined transfer functions (linear, square, square root) or fully definable user characteristic (max. 20 points). Result is displayed on 4-digit red LED display. The device can be equipped with optional relay (signalisation by LED on front panel). Due to users safety requirements this output can drive a bulb lamp as well as sound signalling device but must not be used for controlling purposes. Configuration of the device can be done using IR remote controller (when input current is higher than 10 mA, what is signalised by additional LED).

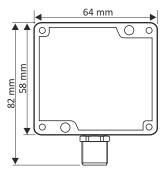
TECHNICAL DATA

Power supply	from measurement line, min. current 3.5 mA, max. voltage drop 7V
Display	LED, red, 4 x 13 mm high
Displayed values	-999 ÷ 9999 + decimal point
Input	current 4-20 mA, overload-protected, input current limited to ca. 50 mA
Accuracy	0.1% @25°C ± one digit
Stability	50 ppm/°C
Output (option)	1 x bistable relay 30V/500 mA, min. switching delay: about 4 sec.
Data memory	non-volatile memory, EEPROM type
Operating temp.	$0^{\circ}\text{C} \div +50^{\circ}\text{C} \text{ (standard)}, -20^{\circ}\text{C} \div +50^{\circ}\text{C (option)}$
Storage temp.	-10°C ÷ +70°C (standard), -20°C ÷ +70°C (depending on option)
Protection class	IP 65
Case	wall mounting; material: polycarbonate
Connections	gland M16x1,5 (standard); socket M12, 5-pin + straight cable plug, 5-pin, with PG7 gland (option)
Dimensions	without gland/connector: 64 x 58 x 36 mm with gland: 64 x 82 x 36 mm with M12 connector: 64 x 73 x 36 mm
Weight	with gland 108 g, with M12 connector 126 g

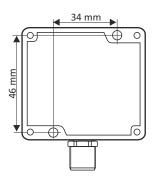


Simex

DIMENSIONS





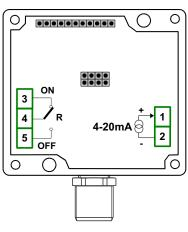


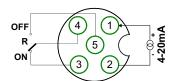
Case dimensions

Side view

Distances between mounting holes

EXAMPLARY PIN ASSIGNMENTS





Terminals description (version with M12 connector)

Terminals description (inside the housing)

ORDERING

SWE-N55L-11<u>XX</u>-0-9-<u>XX</u>1

number of outputs:
0
1
type of outputs:

options:
00 : no options

08: operating temp. -20°C ÷ +50°C

0Y: M12, 5 pin

0Z: M12, 5 pin, operating temp. -20°C ÷ +50°C

Meters accessories

0: no output **1**: REL

REMOTE CONTROLLER



SIR-15

InfraRed remote controllers may be used as external programming keyboard for all SIMEX devices equipped with IR receivers and remote programming functions. Pressing of any local IR controller key, causes transmission of it's code to the device. Functions of particular keys depend on devices features.

Power supply voltage: 6V DC - 4 alkaline batteries type LR44

Operation range: from 0,5 to 5 m (depend on programmed device features)